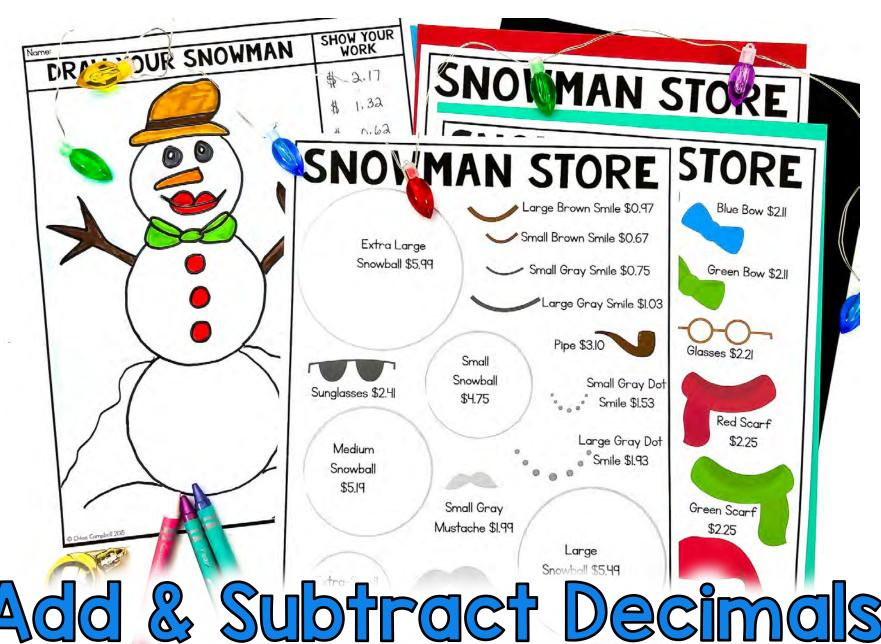
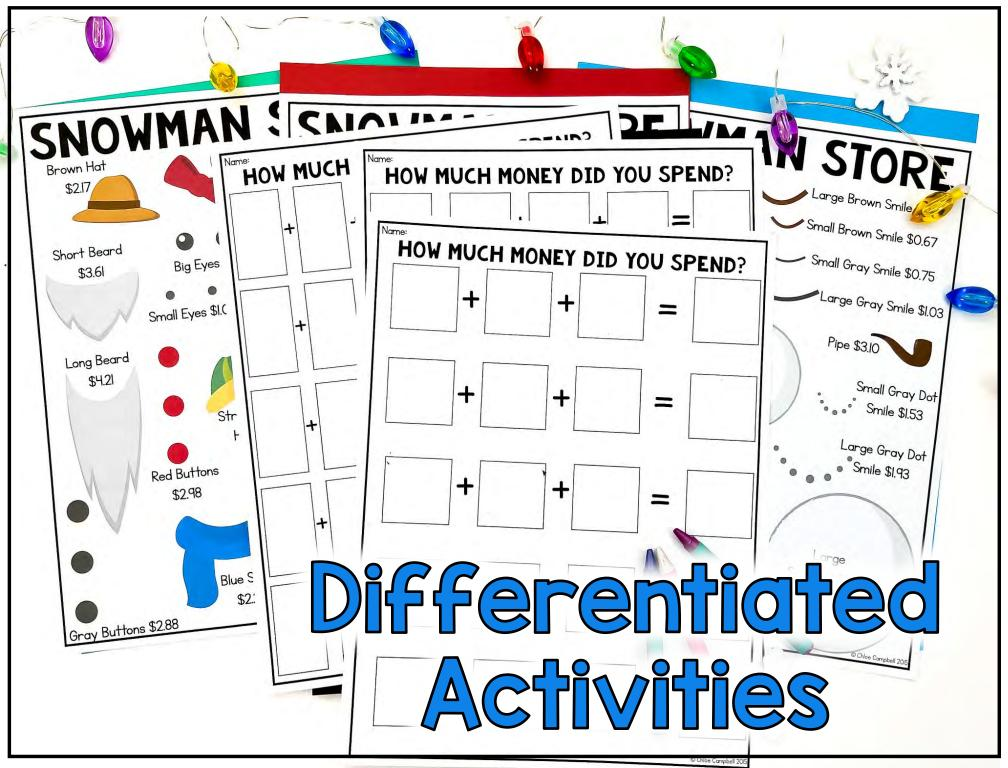
Create a Snowman



How to Use:

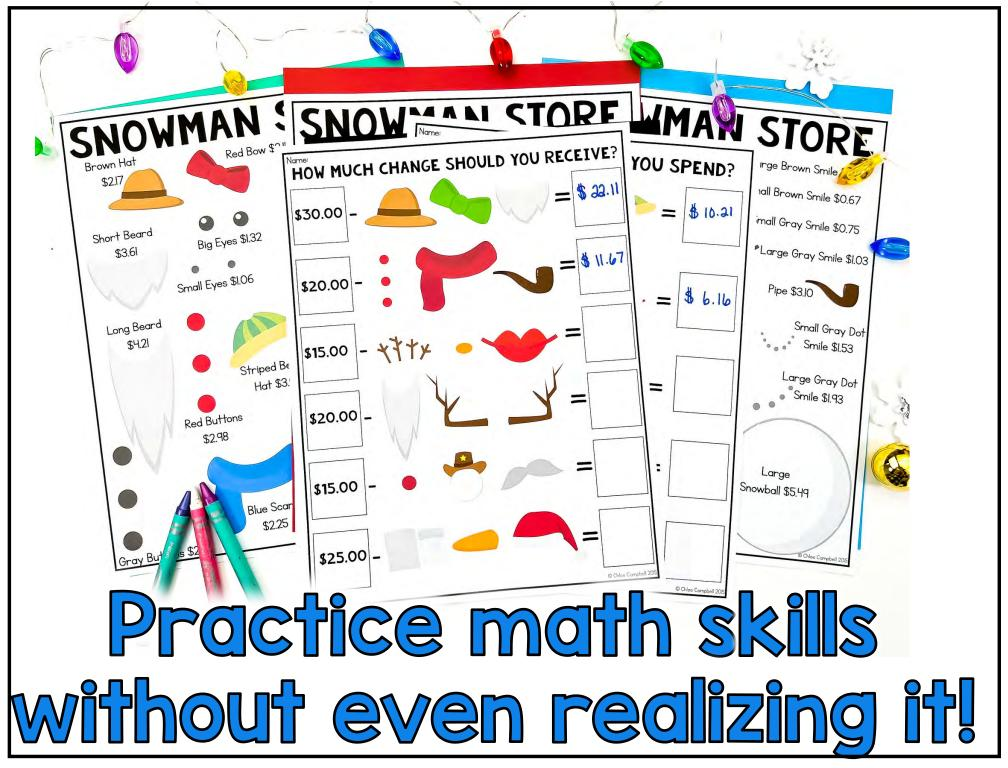
I. Students select items from the "Snowman Store" to purchase. They'll pick their favorite snowman accessories.

2. Students will then add up the price of their snowman as they draw it on their recording sheet.



Creative Ways to Setup:

- Print the store on cardstock and give to each table group or partner set.
- Print the store on poster paper and display at the front of the room.
- Print the store on paper and display in multiple places around the room.
- Print the store on paper and display in picture frames or plastic sleeves.




Activities Included

- ✓ Find the total amount spent by adding up the prices of the items pictured (3 printable pages).
- Find the amount of change you'd receive after purchasing 3 items from the store.
- ✓ Add together 3 items from the store to find the total price.
- ✓ Add together 4 items from the store to find the total price.
- ✓ Add together 5 items from the store to find the total price.
- ✓ Draw Your Snowman
- ✓ Create a Silly Snowman
- Extension Questions: Gives students a budget to stay under.



Black & White Version, Tool



WMAN STORE MAN ST

SNOWMAN EXTENSION QUESTIONS

- 1. If you purchased all of your snowman building supplies with a \$100, how much change will you receive? \$67.06
- 2. If you purchased all of your snowman building supplies by paying with \$75, how much change will you receive? \$ 42.06
- 3. Your budget is now \$25. Do you have enough money for your original plan? What changes do you need to make to your order to stay within budget?



Large Brown Smile

Small Brown Smile \$0.67

Small Gray Smile \$0.75

Large Gray Smile \$1.03

Pipe \$3.10

Small Gray Dot

Smile \$1.53

Large Gray Dot

Smile \$1.75

Large Snowball \$5.49

Teachers like YOU say:

** * * Extremely satisfied

Great material as you wind down toward vacation. It has academic value and keeps the kids "plugged" in before a much anticipated break!

** * * * Extremely satisfied

My students used this activity to review adding decimals and subtracting decimals. It was a wonderful activity to do leading up to winter break. Students were engaged and excited to create a personalized snowman!

** * * * Extremely satisfied

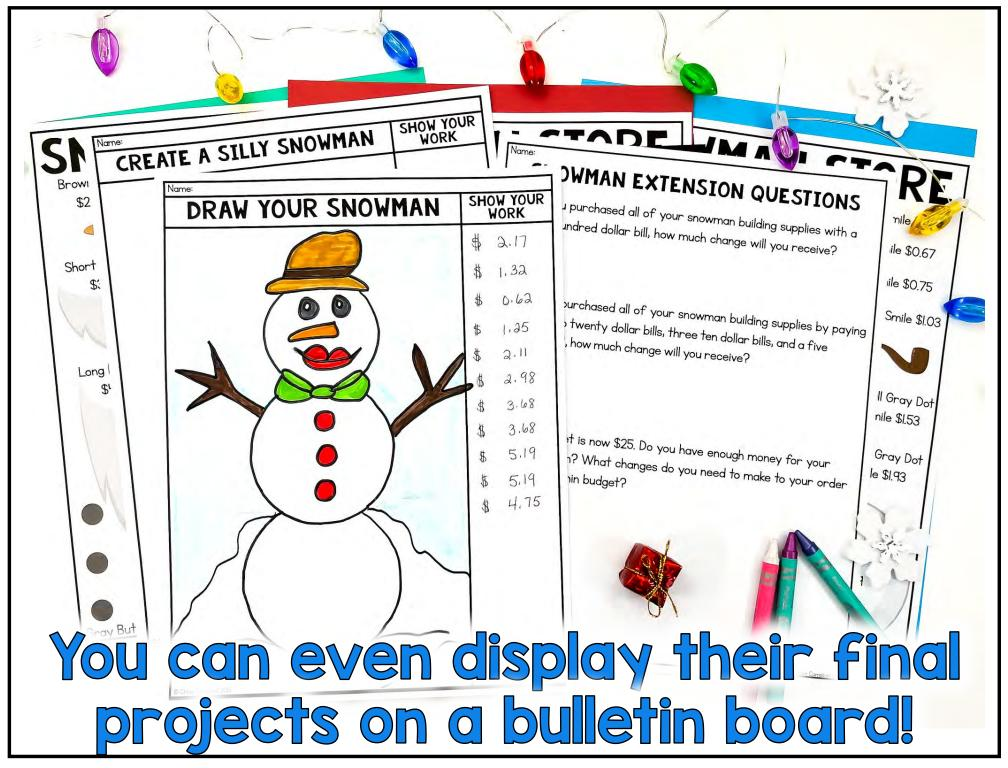
I thought this resource was adorable and perfect for the holidays because it is nondenominational. I printed them in color and will be able to reuse the price sheets again.

*** 5.0

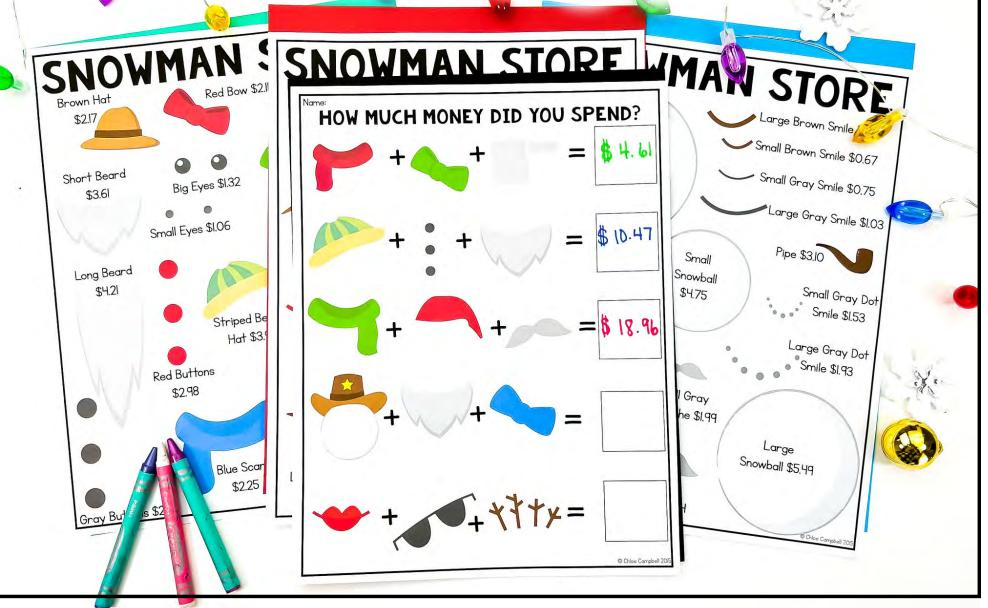
It was such a great resource that focused on the skills my students needed to practice! They enjoyed it too!



favorite Snowman parts!



Add to CART to see your students engaged!





Save \$ and upgrade to the BUNDLE!



