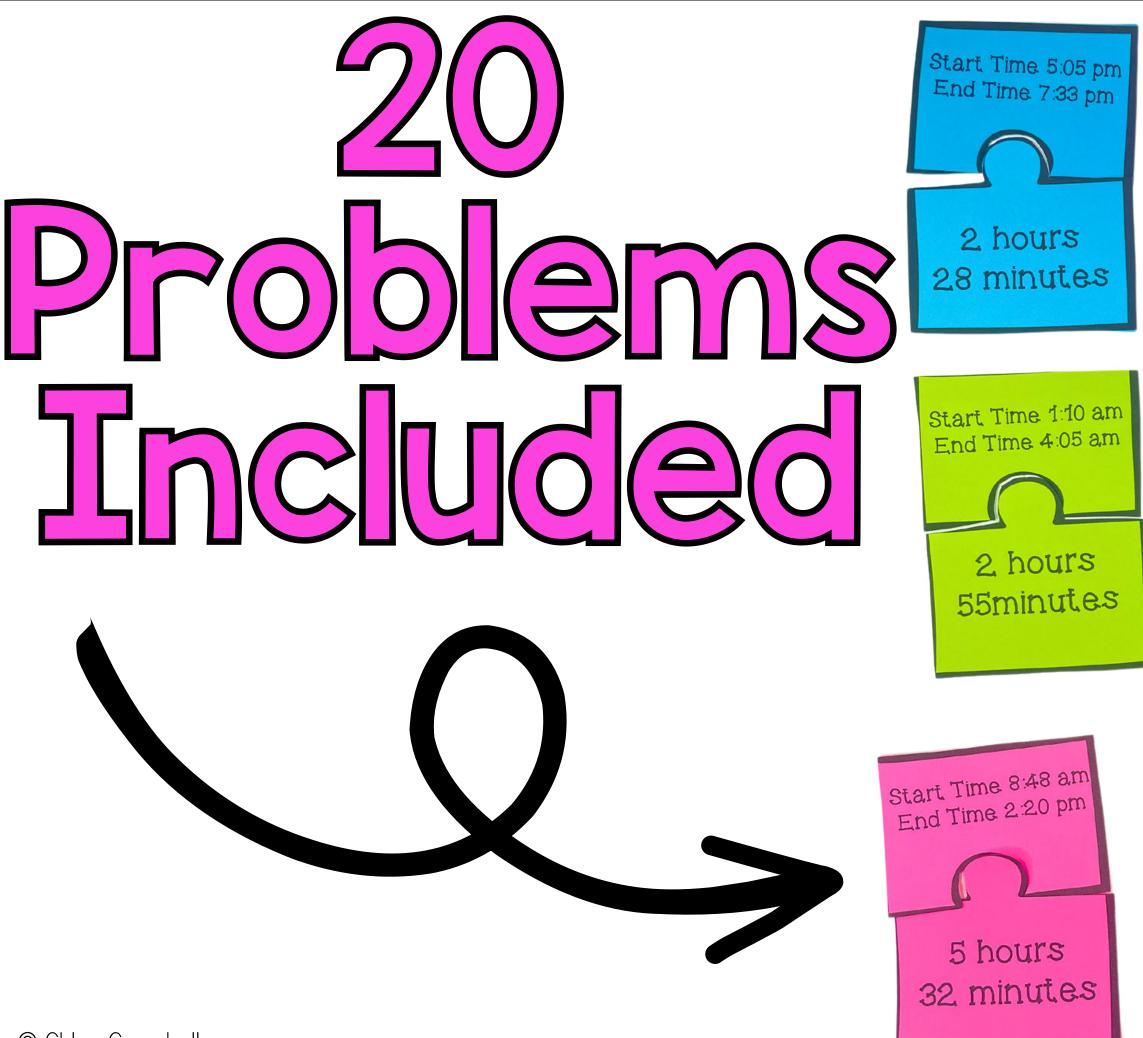
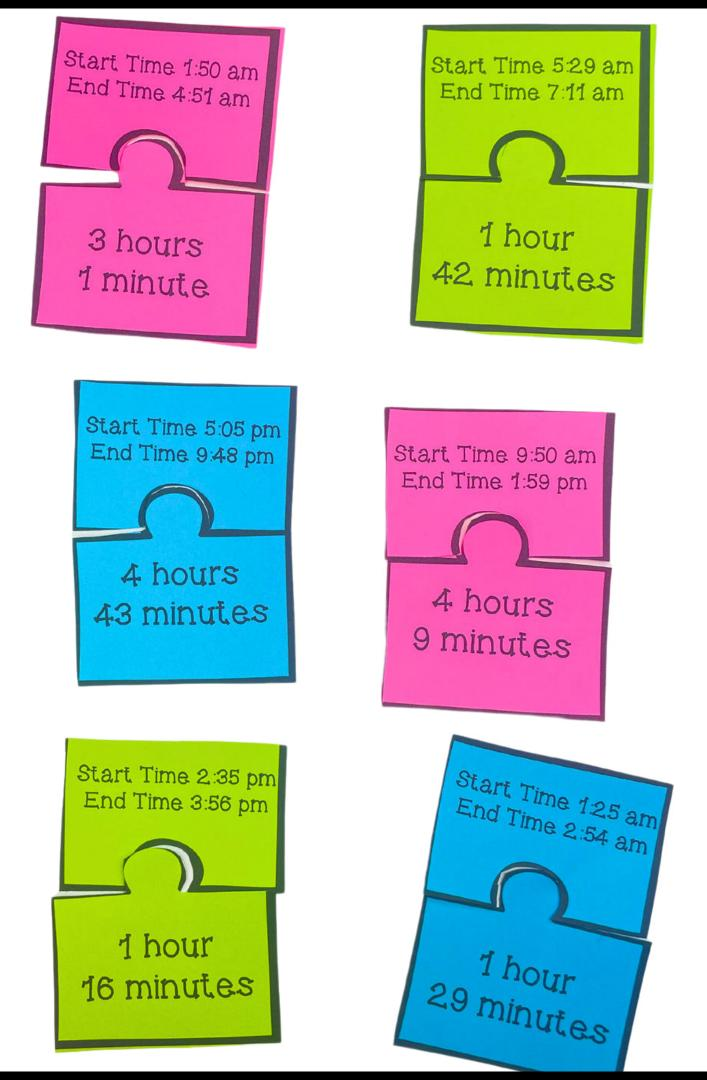


# Moltching to take a look inside!






## What's line uded?

- Teacher Directions to make implementation easy for you!
- 20 Matching Puzzles to give your students extra practice
- Student Recording Sheet to hold students accountable
- Teacher Answer Key so you can easily check student answers

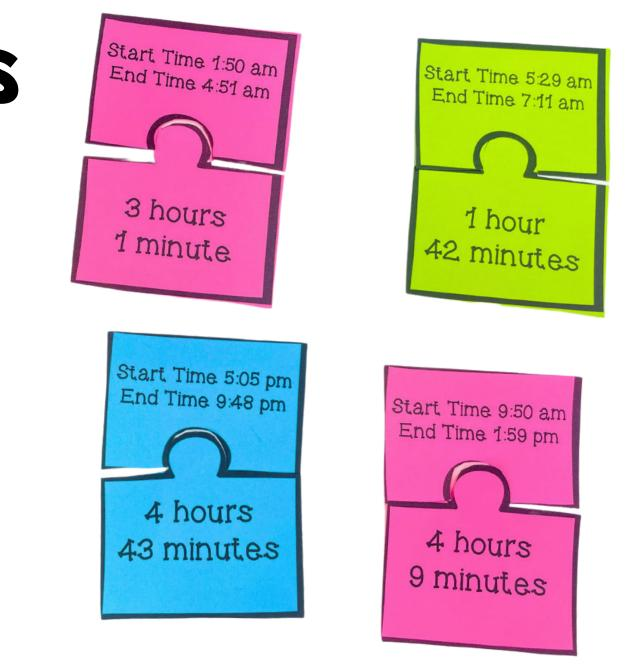




- Math Centers or Stations
- Whole Group Practice
- Morning Work
- Early Finisher Activities
- Substitutes

### Send home to engage students' families







### Print the puzzle pieces. Cut out the puzzle pieces. Store them in a plastic baggie.

### HEP DTRECTTONS

Print the puzzle pieces on cardstock or regular paper. If you are looking to use them for years, it's worth the time to laminate them. C puzzle pieces and store in a labeled plas

Perfect to use at a teacher table, wo partner practice, independent check, lesson assessment

This resource comes with a recording hold students accountable while th

### **TEACHER TIP:**

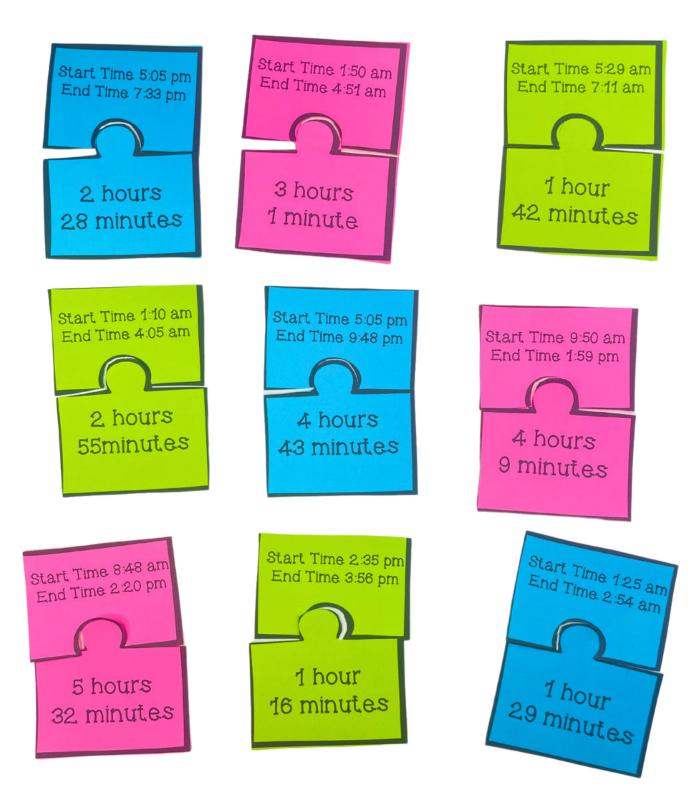
For students to be able to check their suggest numbering the back of the mat pieces. For example, write a small numbe top puzzle piece. On the bottom puzzle matches it, write another small number c the game into a self-checking ac





Name:	Recording She	e Chice Campbell 2014
=		=
=		=
=		=
=		=
=		=
=		=
=		=
=		=
. =		=
=		=
=		=
=		=





My students loved trying to find the puzzle piece matches, and **didn't even realize they were doing skill practice** in the process!

A fun activity! Students used this as a game during math centers. They also used this as a whole-class matching activity (find your partner). A **variety of ways to use** this!

© Chloe Campbell

Great and fun game that students enjoy playing **over and over again**!

## entire bundle





# Click here!-.