

## Teachers Like You Say:

#### ★★★★★ Extremely satisfied

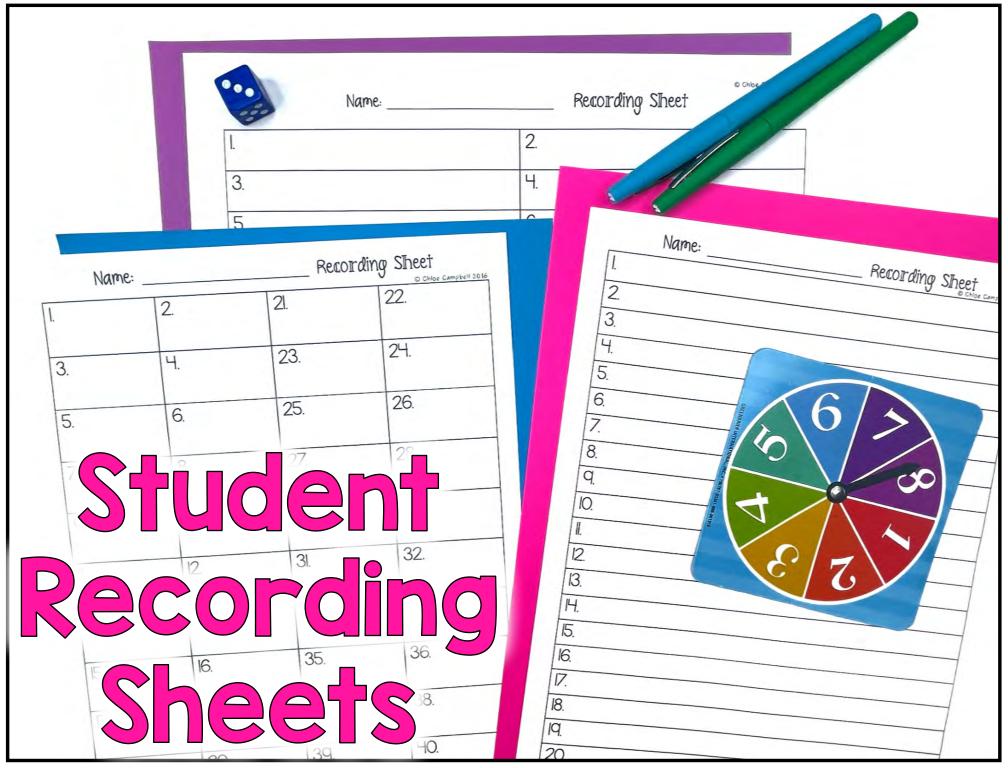
My students love playing games and a simple, easy prep game like this is a great addition to math centers, early finisher activities, and review days.

#### ★★★★ Extremely satisfied

This was a hit during centers. All students were engaged, and better yet-learning! Love this!

#### 🖈 🖈 🚖 🚖 Extremely satisfied

These are great for small group stations! What a fun task card adaptation. Students get to play a fun and competitive board game, but they also get to practice learning. Plus, the recording sheet makes it easy to grade and monitor student progress; they aren't just playing they are actively learning and participating with evidence of ability. Great resource!



# What's the best way to use this game?

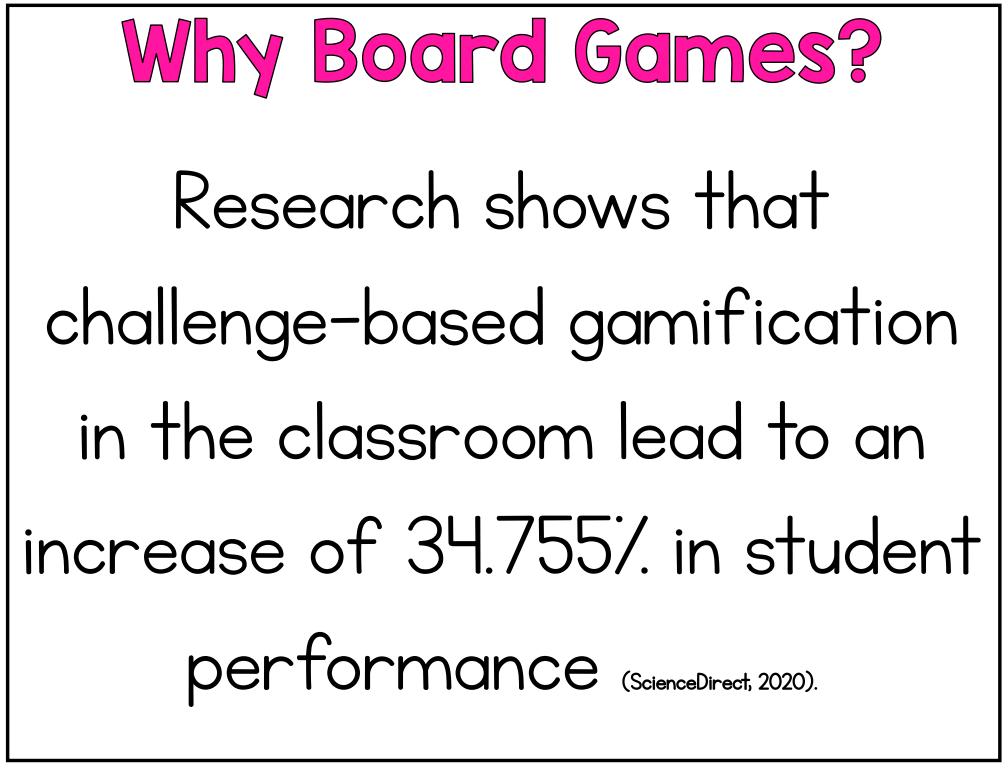
- Math Centers or Stations
- Whole Group Practice
- Morning Work
- Partner Activity
  - Early Finisher Tasks
  - Substitutes
- Send Home to Engage Student Families

#### Tips for Playing Math Board Games

- Read the directions to the students and model how to play.
- Be prepared with dice/spinner and game pieces for each player (paperclips, pencil top erasers, pieces from another game, etc.)
  - Every student should solve every problem not just the person who rolls.
- Create groups of 2–4 students. The lower number of students means the more focused students are while playing.

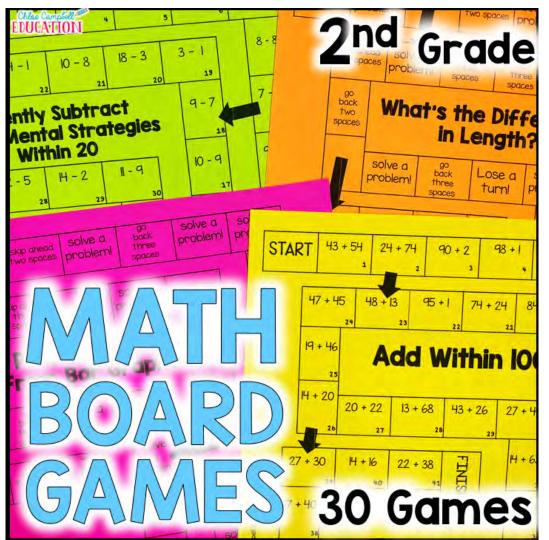
#### Tips for Playing Math Board Games

- Remind students that the focus is not playing the game...that's just an added bonus! The focus should be on practicing the math skills.
- Show students how to compare and discuss answers. Did you both get the same answer? If students get different answers, ask them to solve the problem using a different strategy or help coach each other through the problem.



## Add to Cart Purchase now to see student engagement and student achievement increase!

## Save MONEY and Get the BUNDLE!





## Save MONEY and Get the BUNDLE!

