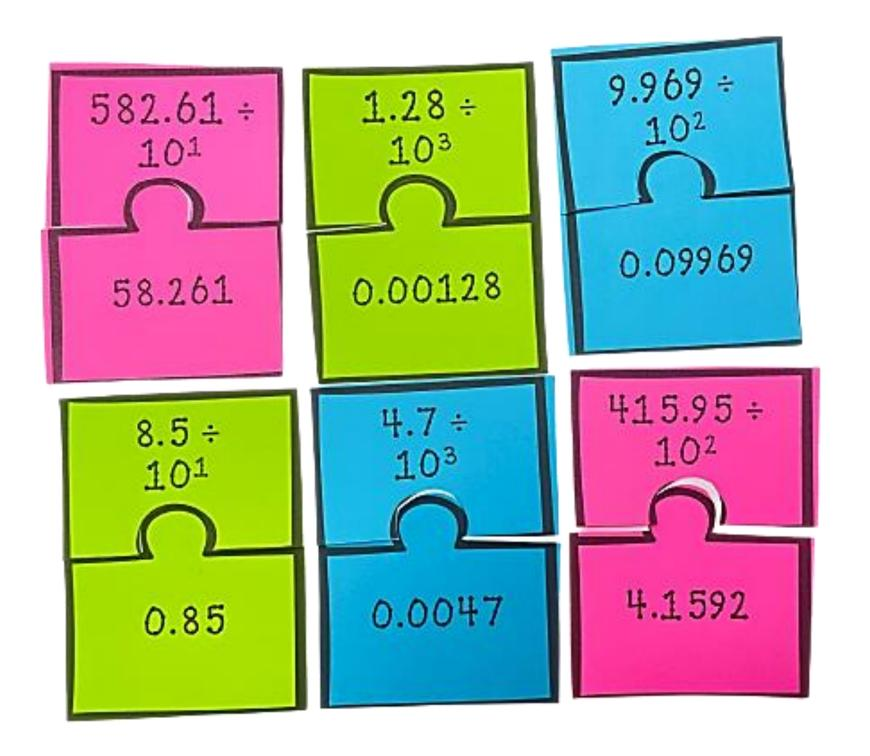

MULTIPLY & DIVIDE POWERS OF TEN



Matching Puzzles

SCROLL to take a look inside!






Whot's Included?

- Teacher Directions to make implementation easy for you!
- 20 Matching Puzzles to give your students extra practice
- Student Recording Sheet to hold students accountable
- Teacher Answer Key so you can easily check student answers

Ideas for Use:

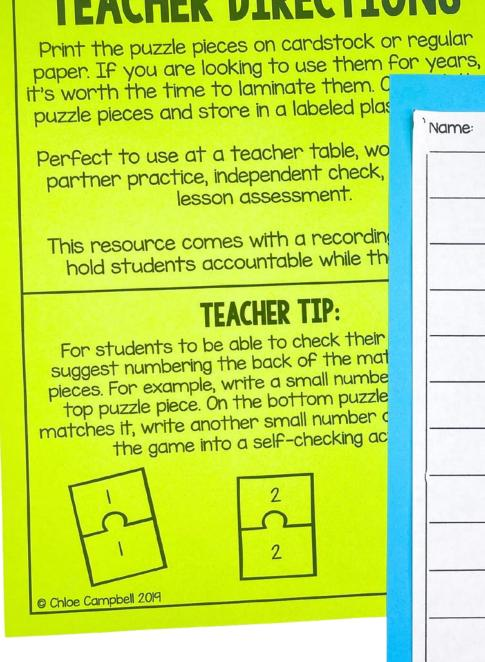
- Math Centers or Stations
- Whole Group Practice
- Morning Work
- Early Finisher Activities
- Substitutes



· Send home to engage students' families

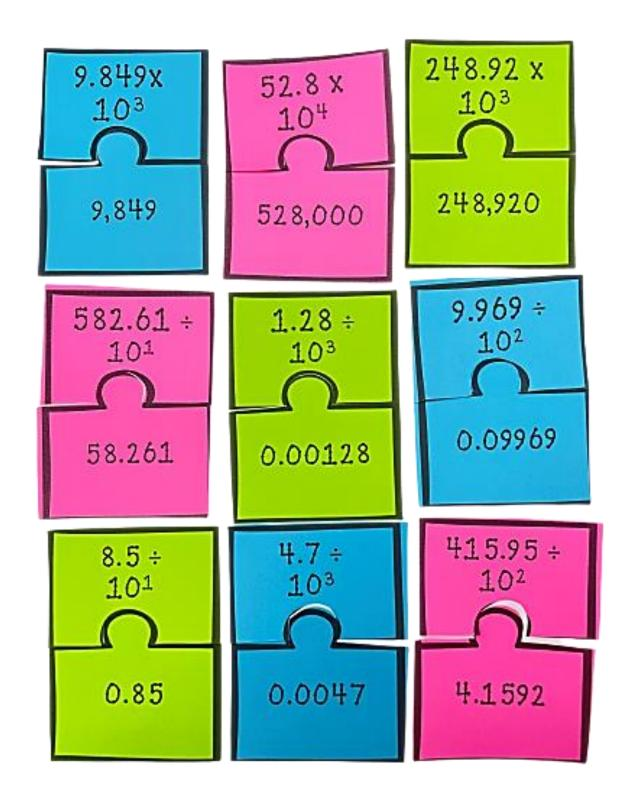
Teacher Tips

- Print the puzzle pieces.
- Cut out the puzzle pieces.
- Store them in a plastic baggie.



Name:	Recording Sheet		© Unice Campbell 2014
=			=
=			=
=			=
=			=
=			=
=			=
=			=
=			=
=			=
=			=
=			=
			=

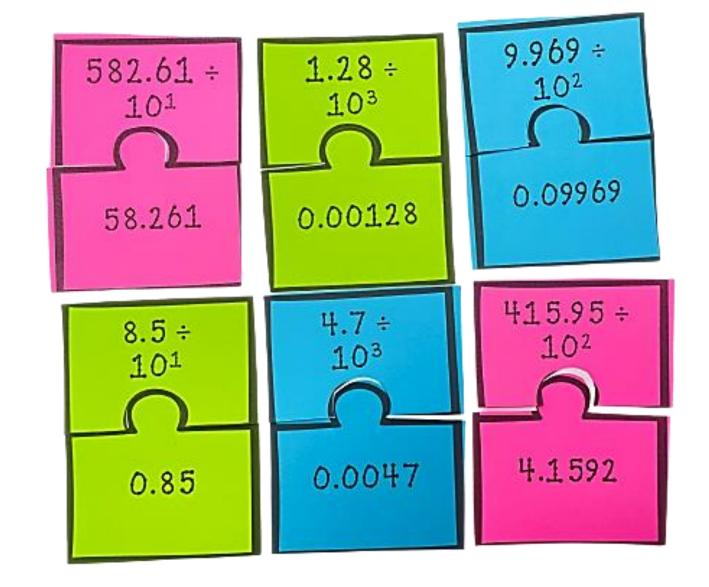
HAPPY TEACHERS SAID...



Great and fun game that students enjoy playing over and over again!

My students loved trying to find the puzzle piece matches, and didn't even realize they were doing skill practice in the process!

A fun activity! Students used this as a game during math centers. They also used this as a whole-class matching activity (find your partner). A variety of ways to use this!



Click here!