


#### DIVIDING FRACTIONS



# Matching Puzzles

SCROLL
to take a look inside!



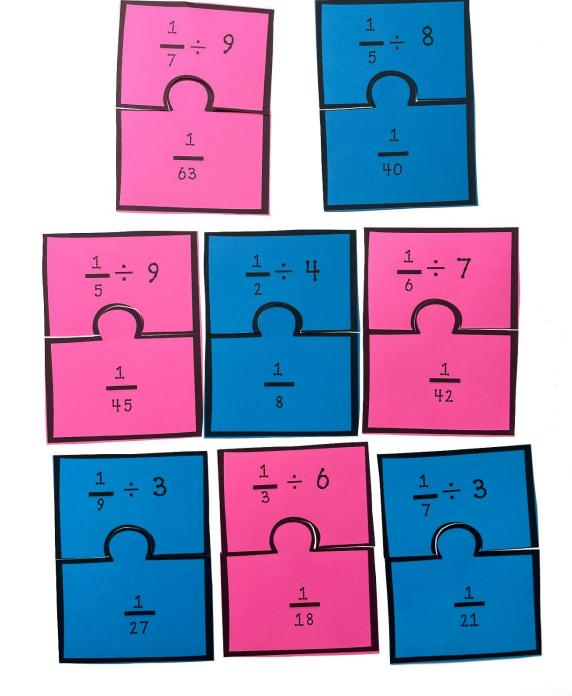


#### Whot's Included?

- Teacher Directions to make implementation easy for you!
- 20 Matching Puzzles to give your students extra practice
- Student Recording Sheet to hold students accountable
- Teacher Answer Key so you can easily check student answers

#### Ideas for Use:

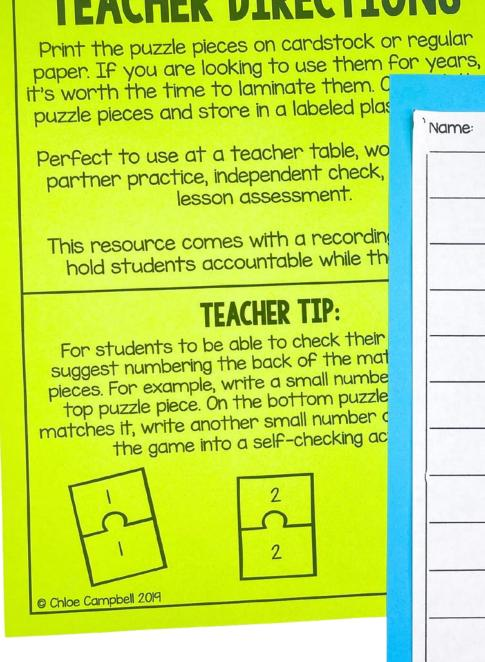
- Math Centers or Stations
- Whole Group Practice
- Morning Work
- Early Finisher Activities
- Substitutes



· Send home to engage students' families

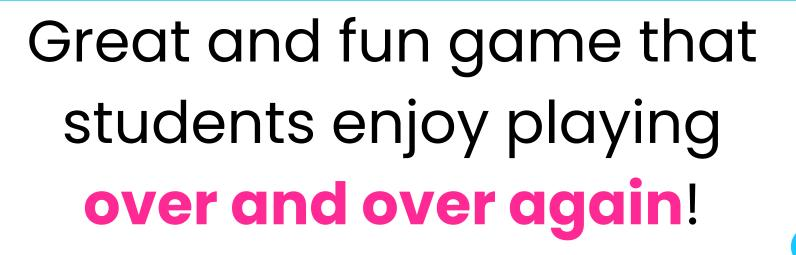
### Teacher Tips

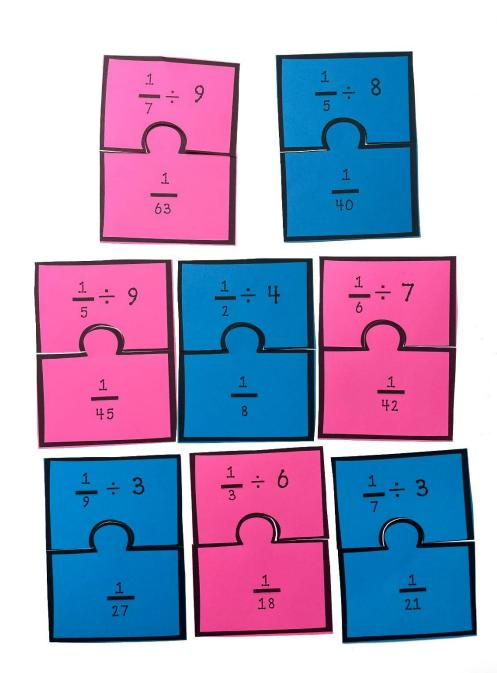
- Print the puzzle pieces.
- Cut out the puzzle pieces.
- Store them in a plastic baggie.



Name:	Recording Sheet		© Unice Campbell 2014
=			=
=			=
=			=
=			=
=			=
=			=
=			=
=			=
=			=
=			=
=			=
			=

### HAPPY TEACHERS SAID...






My students loved trying to find the puzzle piece matches, and didn't even realize they were doing skill practice in the process!

A fun activity! Students used this as a game during math centers. They also used this as a whole-class matching activity (find your partner). A variety of ways to use this!

## Grab the



# Click here!